# Citations

- BRFSS, Behavioral Risk Factor Surveillance System http: //www.cdc.gov/brfss/
- Mokdad AH, et al. The spread of the obesity epidemic in the United States, 1991—1998 JAMA 1999; 282:16:1519–1522.
- Mokdad AH, et al. The continuing epidemics of obesity and diabetes in the United States. JAMA. 2001; 286:10:1519– 22.
- Mokdad AH, et al. Prevalence of obesity, diabetes, and obesity-related health risk factors, 2001. JAMA 2003: 289:1: 76–79
- CDC. State-Specific Prevalence of Obesity Among Adults United States, 2005; MMWR 2006; 55(36);985–988



## Obesity Trends Among U.S. Adults between 1985 and 2007

### Definitions:

- Obesity: Having a very high amount of body fat in relation to lean body mass, or Body Mass Index (BMI) of 30 or higher.
- Body Mass Index (BMI): A measure of an adult's weight in relation to his or her height, specifically the adult's weight in kilograms divided by the square of his or her height in meters.



## Obesity Trends Among U.S. Adults between 1985 and 2007

#### Source of the data:

- The data shown in these maps were collected through CDC's Behavioral Risk Factor Surveillance System (BRFSS). Each year, state health departments use standard procedures to collect data through a series of monthly telephone interviews with U.S. adults.
- Prevalence estimates generated for the maps may vary slightly from those generated for the states by BRFSS (http://aps.nccd.cdc.gov/brfss) as slightly different analytic methods are used.

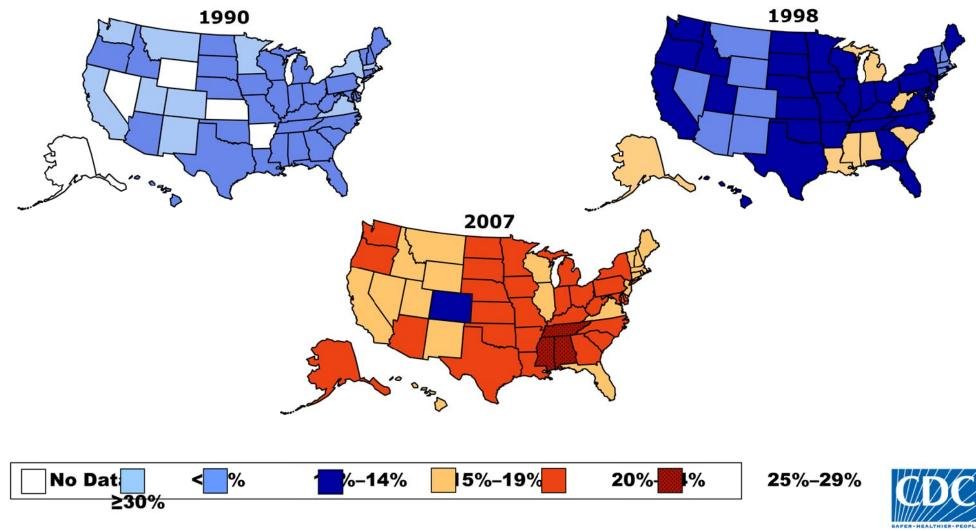


- In 1990, among states participating in the Behavioral Risk Factor Surveillance System, 10 states had a prevalence of obesity less than 10% and no states had prevalence equal to or greater than 15%.
- By 1998, no state had prevalence less than 10%, seven states had a prevalence of obesity between 20-24%, and no state had prevalence equal to or greater than 25%.
- In 2007, only one state (Colorado) had a prevalence of obesity less than 20%. Thirty states had a prevalence equal to or greater than 25%; three of these states (Alabama, Mississippi and Tennessee) had a prevalence of obesity equal to or greater than 30%.

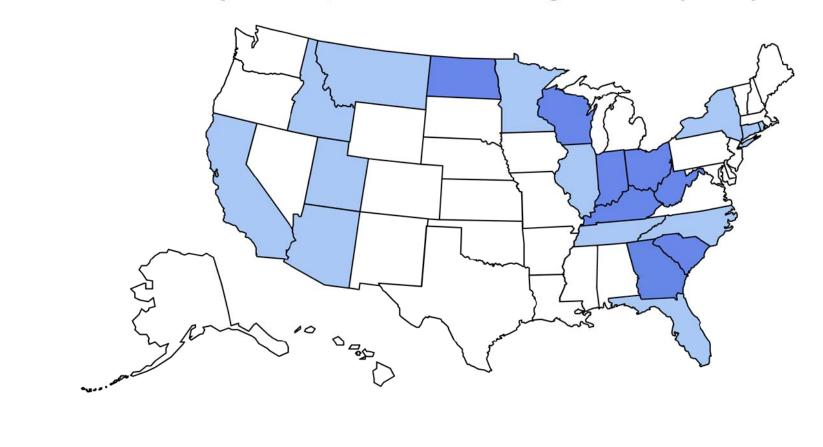


#### Obesity Trends\* Among U.S. Adults BRFSS, 1990, 1998, 2007

(\*BMI ≥30, or about 30 lbs. overweight for 5'4" person)



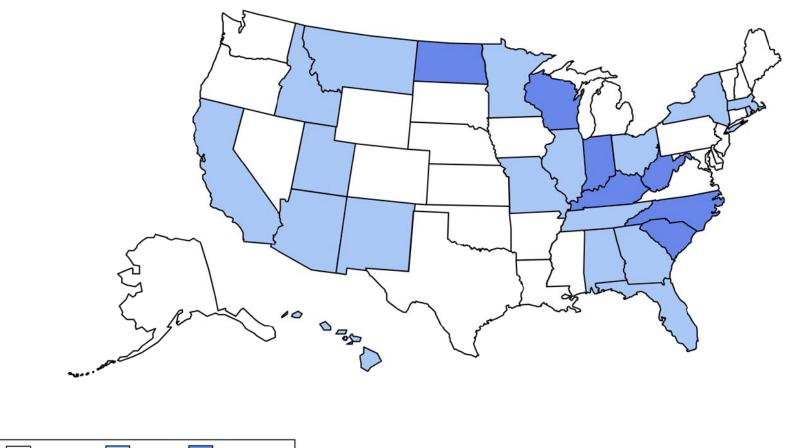
(\*BMI  $\geq$  30, or ~ 30 lbs. overweight for 5' 4" person)



No Dati	<b>•</b> %	10%–14%
---------	------------	---------



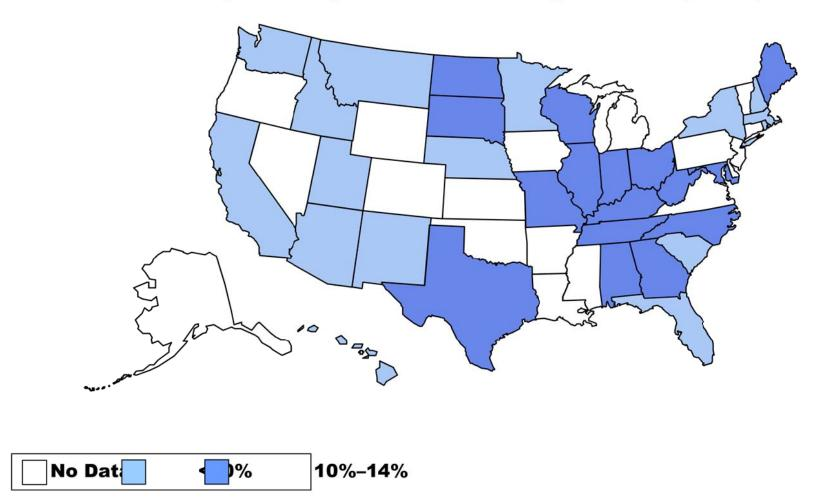
(\*BMI  $\geq$  30, or ~ 30 lbs. overweight for 5' 4" person)



	No Data	•	<b>)%</b>	10%–14%
_				

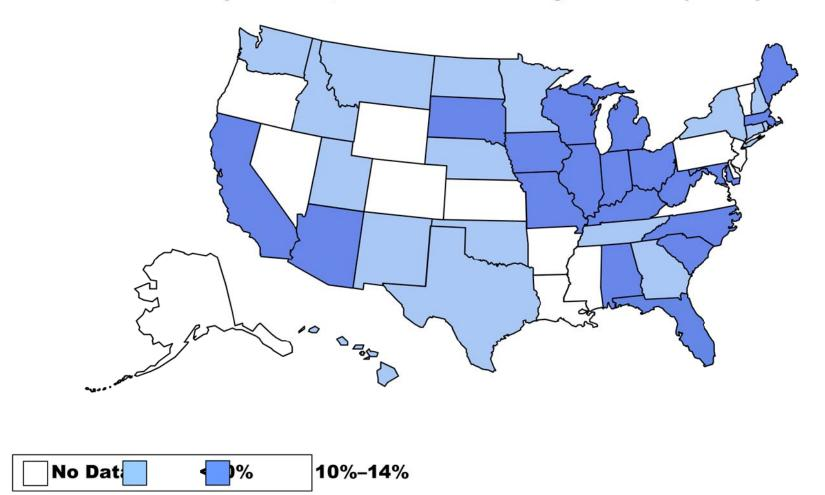


(\*BMI  $\geq$  30, or ~ 30 lbs. overweight for 5' 4" person)





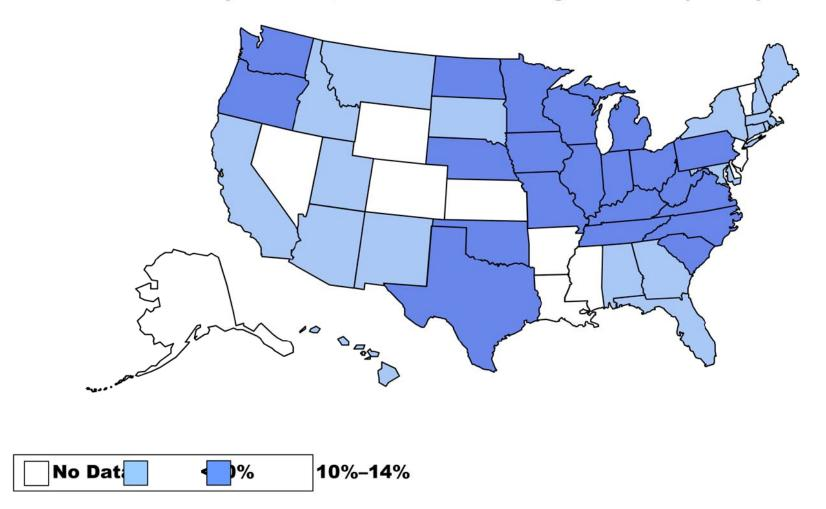
(\*BMI  $\geq$  30, or ~ 30 lbs. overweight for 5' 4" person)





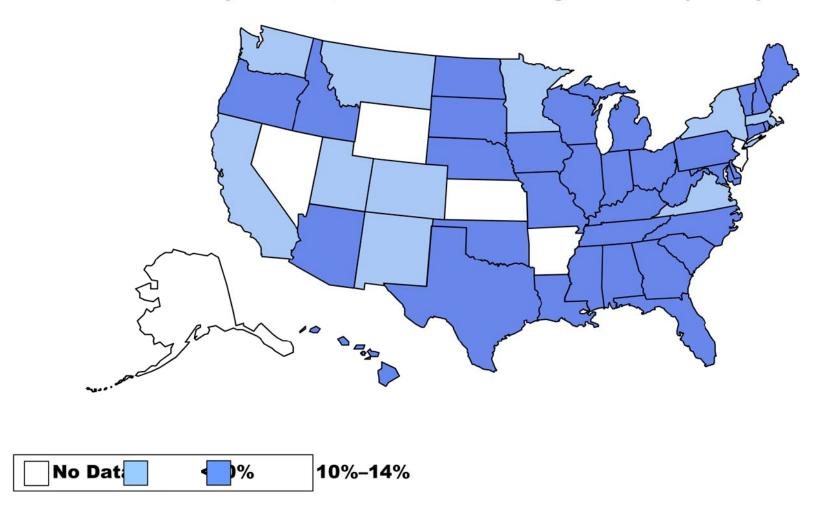


(\*BMI  $\geq$  30, or ~ 30 lbs. overweight for 5' 4" person)



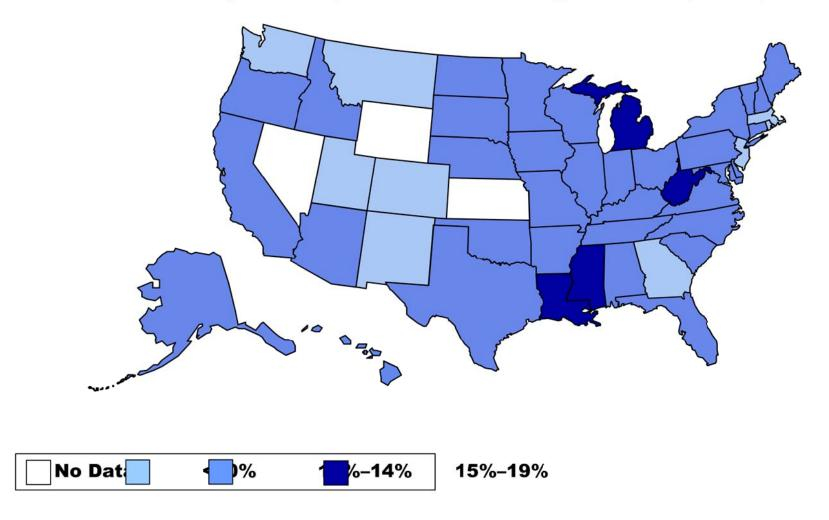
CDC DATER - HEALTHIER - PEOPLE

(\*BMI  $\geq$  30, or ~ 30 lbs. overweight for 5' 4" person)



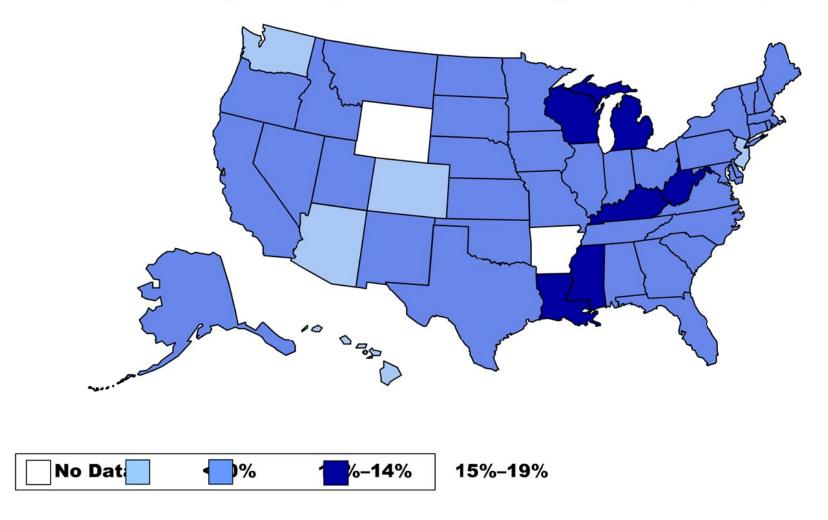


(\*BMI  $\geq$  30, or ~ 30 lbs. overweight for 5' 4" person)



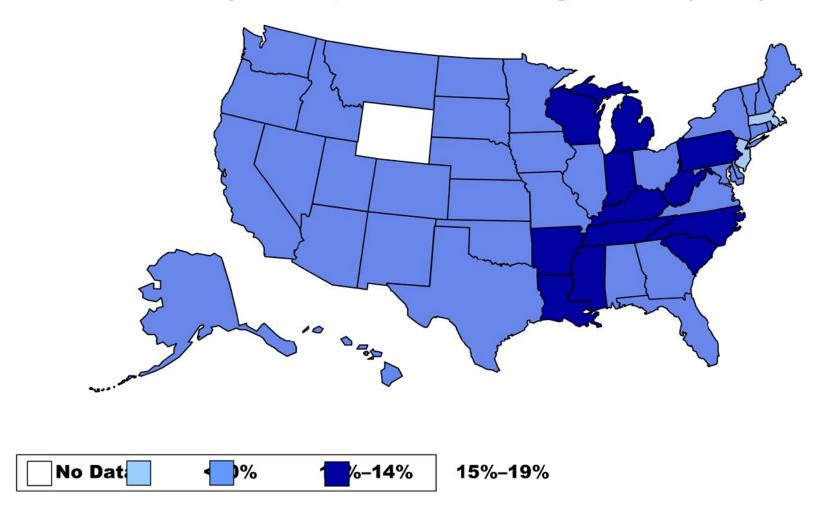


(\*BMI  $\geq$  30, or ~ 30 lbs. overweight for 5' 4" person)



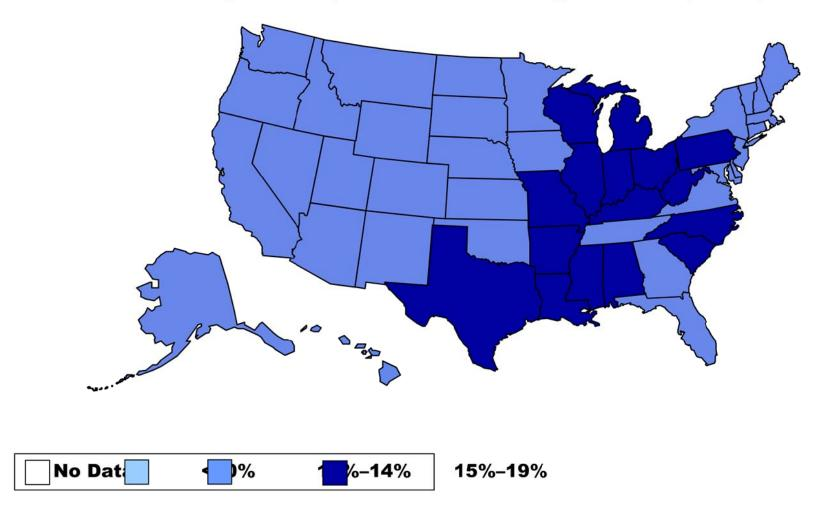


(\*BMI  $\geq$  30, or ~ 30 lbs. overweight for 5' 4" person)



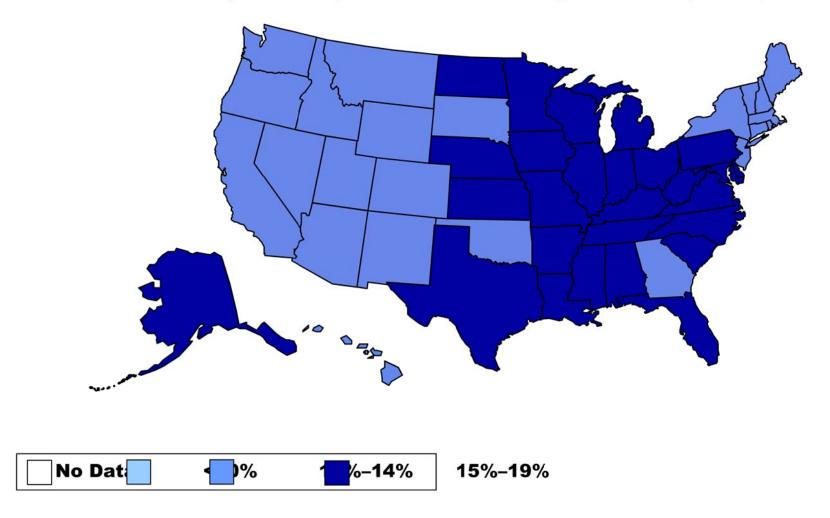


(\*BMI  $\geq$  30, or ~ 30 lbs. overweight for 5' 4" person)



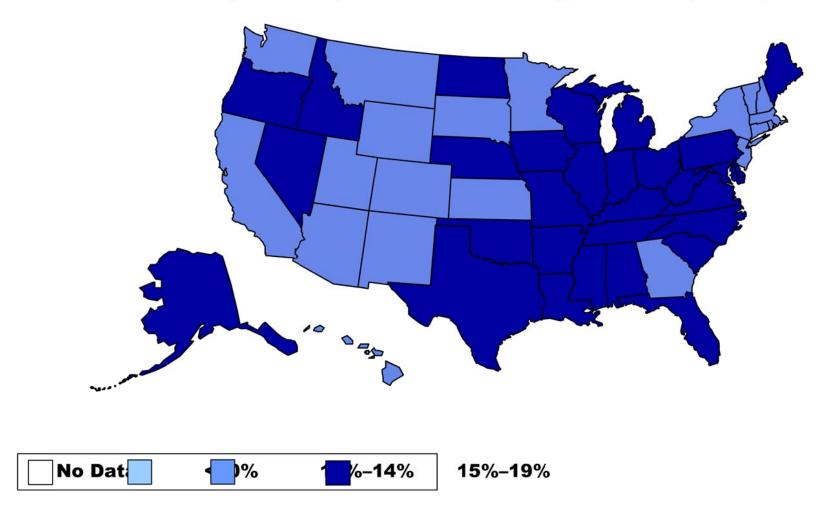


(\*BMI  $\geq$  30, or ~ 30 lbs. overweight for 5' 4" person)



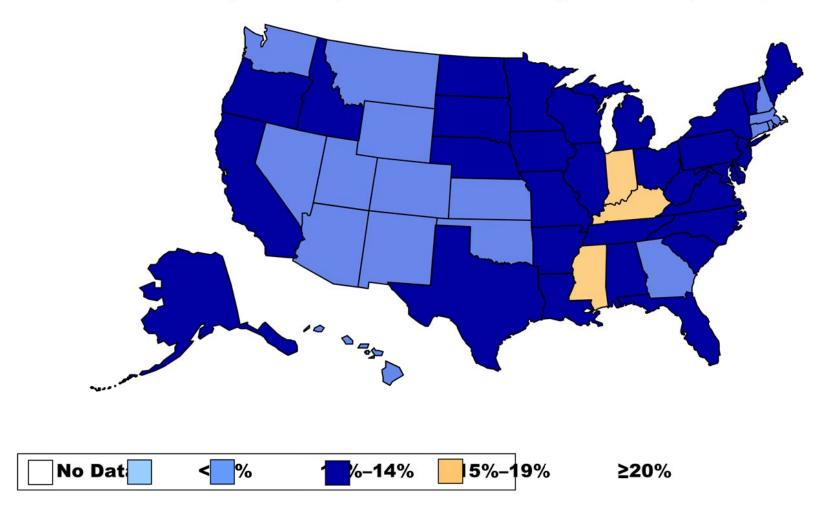


(\*BMI  $\geq$  30, or ~ 30 lbs. overweight for 5' 4" person)



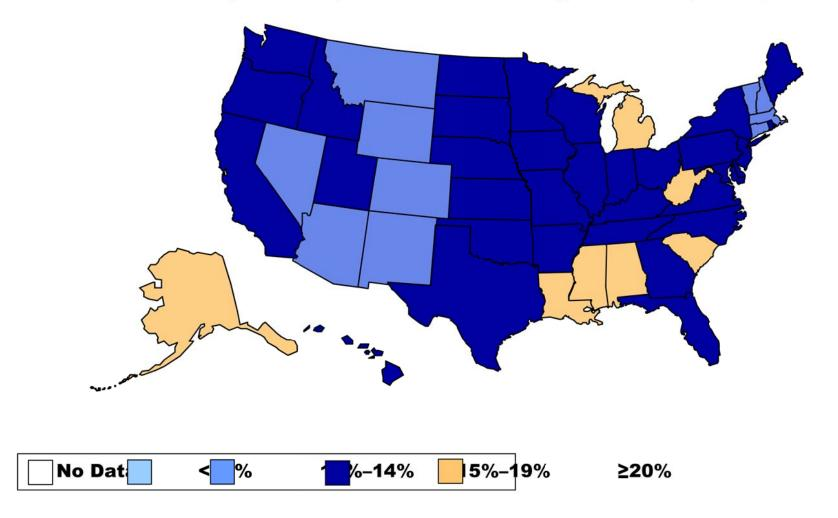


(\*BMI  $\geq$  30, or ~ 30 lbs. overweight for 5' 4" person)



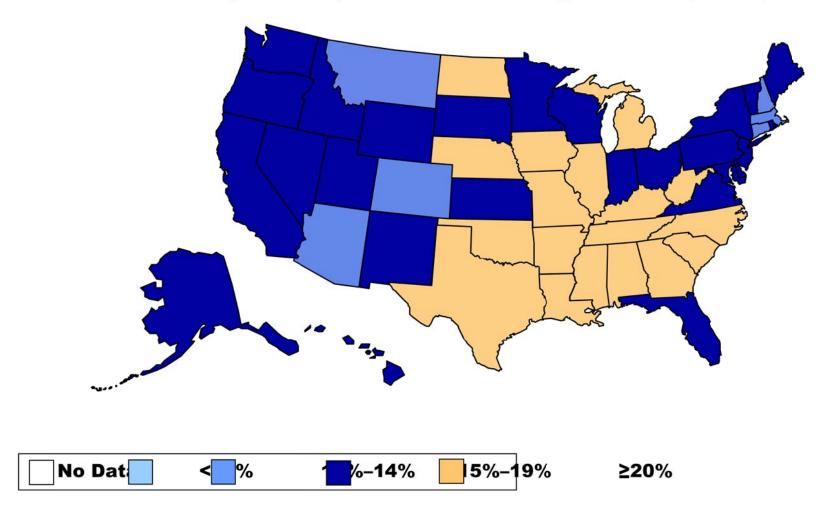


(\*BMI  $\geq$  30, or ~ 30 lbs. overweight for 5' 4" person)



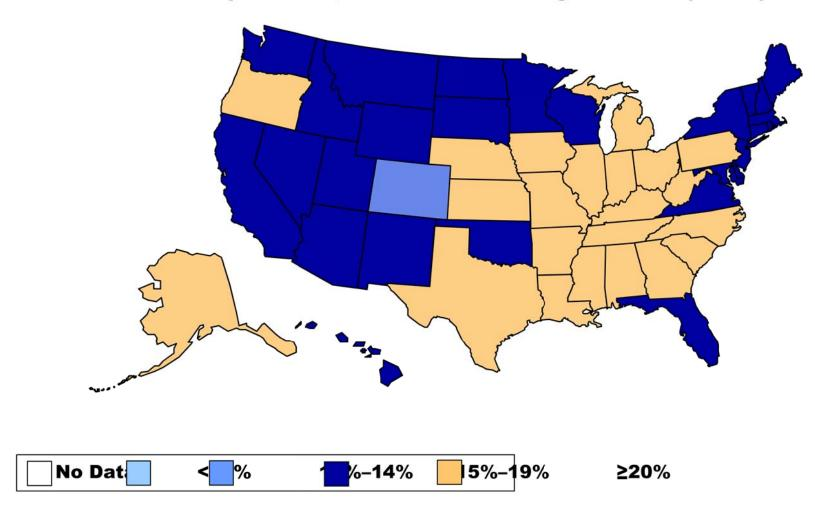


(\*BMI  $\geq$  30, or ~ 30 lbs. overweight for 5' 4" person)



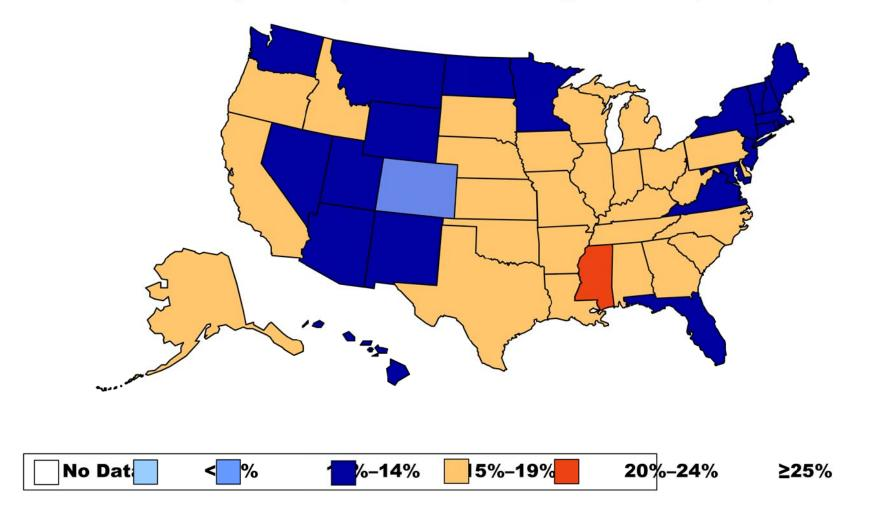


(\*BMI  $\geq$  30, or ~ 30 lbs. overweight for 5' 4" person)



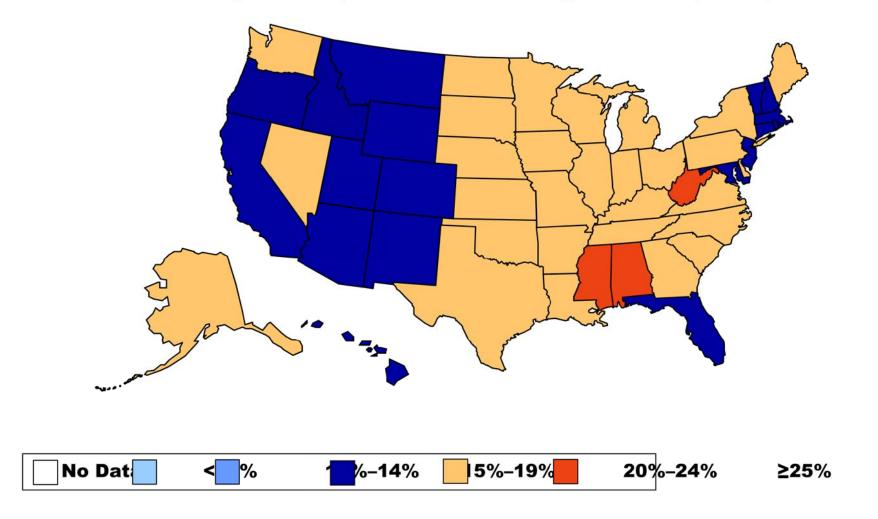


(\*BMI  $\geq$  30, or ~ 30 lbs. overweight for 5' 4" person)



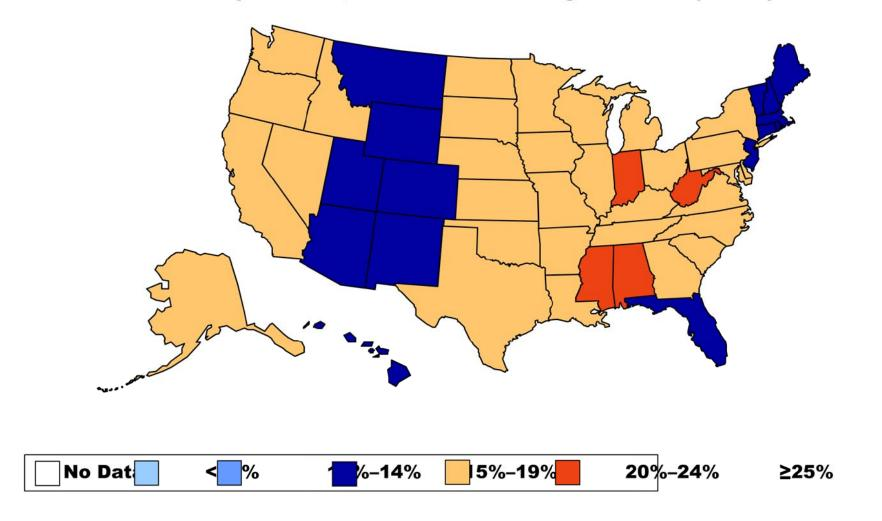


(\*BMI  $\geq$  30, or ~ 30 lbs. overweight for 5' 4" person)



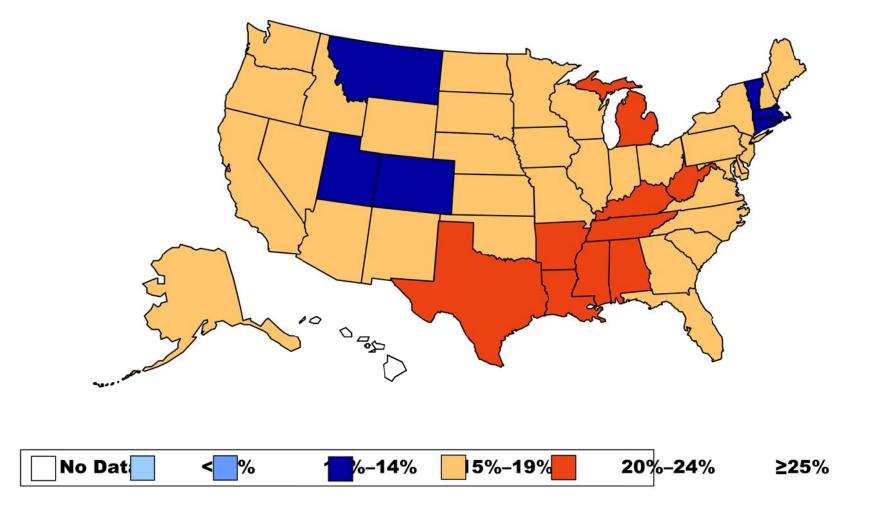


(\*BMI  $\geq$  30, or ~ 30 lbs. overweight for 5' 4" person)



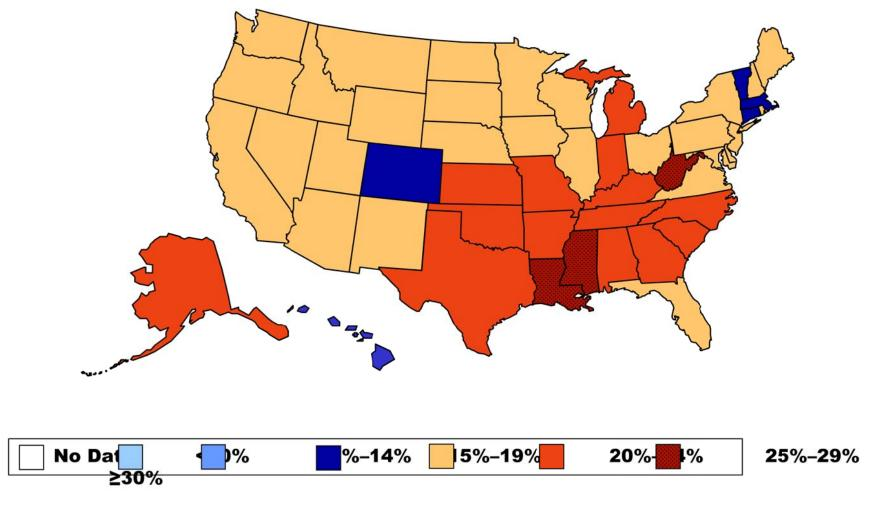


(\*BMI  $\geq$  30, or ~ 30 lbs. overweight for 5' 4" person)

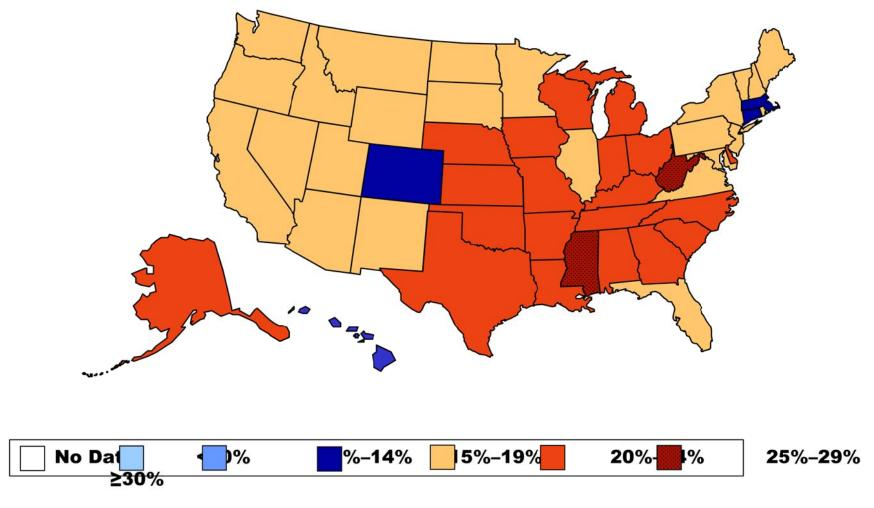




(\*BMI  $\geq$  30, or ~ 30 lbs. overweight for 5' 4" person)



(\*BMI  $\geq$  30, or ~ 30 lbs. overweight for 5' 4" person)



(\*BMI  $\geq$  30, or ~ 30 lbs. overweight for 5' 4" person)

